# EZCT-2KA







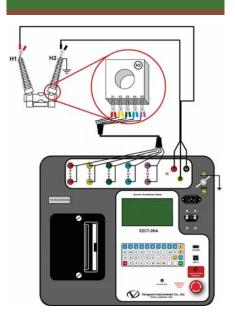
# EZCT-2KA

current transformer test set

#### **Product Overview**

The EZCT-2KA is Vanguard's third-generation microprocessor-based current transformer test set. The EZCT-2KA can perform the current transformer (CT) excitation test, measure the CT winding resistance and CT current-ratio automatically. All of the EZCT-2KA's test leads can be connected to the CT output terminals (X1, X2, X3, X4 and X5), eliminating the need for lead switching during testing. Test voltage output is automatically raised and lowered by the EZCT-2KA without any operator intervention. With up to 2000 Vac excitation test voltage available, the EZCT-2KA can easily perform excitation tests on very large CT's.

#### **EZCT-2KA** connections



#### **Excitation Test**

The CT excitation test is performed using the ANSI/IEEE C57.13.1, IEC 60044-1 test method. The test voltage range for the CT excitation test (50 Vac, 300 Vac, 500 Vac, 1200 Vac or 2000 Vac) can be selected, and then the test voltage is raised and lowered automatically by the EZCT-2KA. The excitation test voltage and current data is collected and stored in the unit's internal memory. Any of the 10 possible combinations of X1 to X5 can be tested since all of the unit's test leads can be connected to all of the CT output terminals at the same time. Up to 10 excitation tests can be stored in one record. Once the test is completed. test results can be printed and excitation curves can be plotted on the built-in 4.5-inch wide thermal printer.

#### **CT Ratio and Polarity Tests**

The EZCT-2KA determines the CT current-ratio using the ANSI/IEEE C57.12.90 measurement method. A test voltage is applied on any two terminals of the CT (X1 to X5), and the induced voltage is measured through the CT's H1 and H2 terminals. The CT current-ratio is displayed on the screen and stored in memory. The current ratio measuring range is from 0.8 to 10,000 to 1. The CT winding polarity is displayed as a "+" sign (in-phase) or a "-" sign (out-of-phase) and is annotated with the phase angle in degrees.

#### **Demagnetization**

The EZCT-2KA automatically demagnetizes the CT under test when performing an excitation test.

#### **Winding Resistance Test**

The EZCT-2KA can also measure the DC resistance of the CT winding under test. The DC winding resistance measuring range is from 100 micro-ohms to 20 ohms.

#### **User Interface**

The EZCT-2KA features a back-lit LCD screen (240 x 128 pixels) that is viewable in both bright sunlight and low-light levels. A rugged, "QWERTY"-style, membrane keypad is used to control the unit.

#### **Internal Test Record Storage**

The EZCT-2KA can store up to 1,000 test records in Flash EEPROM. Each test record may contain up to 10 excitation curves, current-ratio readings, polarity and DC resistance readings. Test records can be recalled and printed on the built-in thermal printer.

#### **External Data Storage**

The EZCT-2KA features a standard USB Flash drive interface that makes it very convenient to store and transfer test records and test plans. By plugging in a USB Flash drive, you can quickly transfer your test records and test plans between a computer and the EZCT-2KA without the need to connect the unit to the computer.

#### **Internal Test Plan Storage**

The EZCT-2KA can store up to 128 CT test plans in Flash EEPROM. A test plan defines the excitation test voltage and current range selection, CT nameplate ratio, and CT winding terminals (X1 to X5) for each of the tests. Up to 10 test definitions can be stored per test plan. The use of a test plan greatly simplifies the CT testing process; the EZCT-2KA is connected to the CT terminals and a test plan is simply selected and run. Test plans can be created on the EZCT-2KA itself or created on a PC and downloaded to the EZCT-2KA via the unit's built-in USB or Bluetooth interfaces or transferred to the unit using a USB flash drive.

#### **Test Record Header Information**

Test record header information can include the company name, substation name, circuit ID, manufacturer, CT serial number, operator's name and test record comments. In addition to the test record header, a 20-character test description for each test in the record (10 tests per record) can also be entered.

#### ordering information

Part No. Description

**9118-UC** 110V EZCT-2KA, cables, and

PC software

**9119-UC** 220V EZCT-2KA, cables, and

PC software

**9118-SC** EZCT-2KA shipping case

**TP4-CS** TP4 thermal printer paper

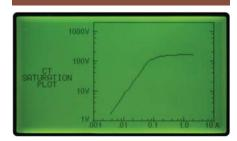
(24 rolls)

#### **EZCT-2KA Features** connectors for connectors for X terminals H terminals ground stud back-lit LCD screen (240 x 128 pixels) Э power switch EZCT-2KA" 41/2" wide thermal printer USB flash drive interface 1 2 3 4 5 6 7 8 8 0 A S D F G H J K L 22 C V S N M . -rugged, 44-key **USB PC interface** membrane keypad test voltage presence indicator emergency turn off switch

#### **Computer Interface**

The EZCT-2KA can be used as a stand-alone unit or can be computer-controlled via the built-in USB or Bluetooth interface. Windows®-based Current Transformer Analysis software is provided with each EZCT-2KA. This software can be used to retrieve test records from the EZCT-2KA, create test plans, download test plans to the EZCT-2KA, and can also be used to run CT tests from the PC. Tabulated test records can be exported in PDF, Excel, and XML formats for further analysis.


#### typical test results screen

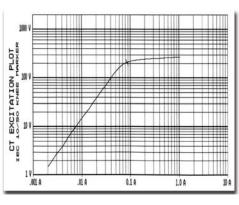


#### **Built-in Thermal Printer**

A built-in 4½" wide thermal printer can print the current transformer test report and plot the excitation curves.

#### thermal printer output





### **EZCT-2000 Software**

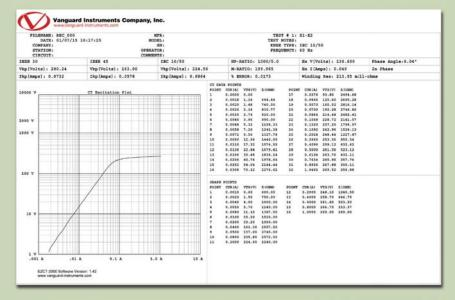
The EZCT-2KA comes with the Vanguard EZCT-2000 PC software. The EZCT-2000 software can be used to test a current transformer directly from a PC, create and transfer test plans, retrieve test records from the EZCT-2KA, and export test records in Excel format for further analysis.

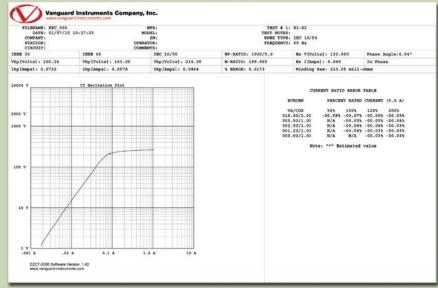
The latest version of the EZCT-2000 software can always be downloaded free from the Vanguard web site at **www.vanguard-instruments.com**. Please note that you will need to create a free account on our site in order to download software or firmware.





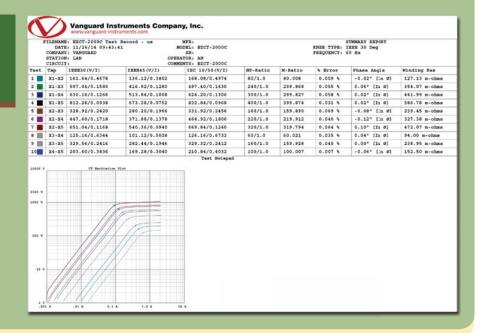
desktop printer output from EZCT-2000 software





## EZCT-2000 Software (continued)

desktop printer output from EZCT-2000 software



# **EZCT-2KA** technical specifications

	physical specifications	<b>Dimensions:</b> 17"W x 12½"H x 12" D (42.7 cm x 32 cm x 26.9 cm) <b>Weight:</b> 48 lbs. (21 Kg)	w	input power	100 – 120 Vac or 200 – 240 Vac (factory pre-set), 50/60 Hz
<b>13</b>	current ratio range	0.8 - 999: ±0.1%, 1000 - 1999: ±0.3%, 2,000 - 4,999: ±1%, 5,000 - 10,000: ±1.5%	×7.	measuring method	ANSI/IEEE C57.12.90 and ANSI/IEEE C57.13.1 standards
A	output test voltages	0 – 50 Vac @ 10A max; 0 – 300 Vac @ 8A max; 0 – 500 Vac @ 5A max; 0 – 1,200 Vac @ 2A max; 0 – 2,000 Vac @ 1.2A max			
$\widehat{\Omega}$	resistance measurement	range: 100 $\mu\Omega$ to 20 $\Omega$ ; resolution: 1 $\mu\Omega$ accuracy: 100 $\mu\Omega$ – 1.99 $\Omega$ (2% of reading ±10 $\mu\Omega$ ), 2 $\Omega$ – 20 $\Omega$ (1.5% of reading ±2 m $\Omega$ )			
3	voltage reading range	0 – 2,200 Vac accuracy: ±1.0% of reading, ±1 volt	<b>**</b>	current reading range	0 – 10 A, accuracy: ±1.0% of reading, ±0.02A
	display	back-lit LCD screen (240 x 128 pixels) viewable in bright sunlight and low-light levels	Δφ	phase angle measurement	0 – 360 degrees accuracy: ±1.0 degree
	printer	built-in 4½" wide thermal printer	÷	computer interfaces	one USB port, bluetooth
	pc software	Windows®-based CT analysis software is included with purchase price	1 ->-	external data storage	one USB flash drive interface port (flash drive not included)
100 010 110	internal test record storage	stores 1,000 test records. Each test record may contain up to 10 sets of excitation, resistance and ratio data			
100 010 110	internal test plan storage	stores 128 test plans. Each test plan can store 10 excitation test voltage and current settings		safety	designed to meet UL 61010A-1 and CAN/ CSA C22.2 No. 1010.1-92 standards
	temperature	<b>Operating:</b> -10°C to +50°C (+15°F to +122°F) <b>Storage:</b> -30°C to +70°C (-22°F to +158°F)	<b>&amp;</b>	humidity	90% RH @ 40°C (104°F) non-condensing
5	cables	one 20-foot (6.10m) X cable sets, one 35-foot (10.69m) H cable set, power cord, USB cable, cable carrying bag		altitude	2,000 m (6,562 ft) to full safety specifications
Î	options	shipping case	*	warranty	one year on parts and labor

**NOTE:** the above specifications are valid at nominal voltage and ambient temperature of +25°C (+77°F). Specifications are subject to change without notice.



Vanguard Instruments Company (VIC), was founded in 1991. Currently, our 28,000 square-foot facility houses Administration, Design & Engineering, and Manufacturing operations. From its inception, VIC's vision was, and is to develop and manufacture innovative test equipment for use in testing substation EHV circuit breakers and other electrical apparatus.

The first VIC product was a computerized circuit breaker analyzer, which was a resounding success. It became the forerunner of an entire series of circuit breaker test equipment. Since its beginning, VIC's product line has expanded to include microcomputer-based, precision micro-ohmmeters, single and three phase transformer winding turns-ratio testers, transformer winding-resistance meters, mega-ohm resistance meters, and a variety of other electrical utility maintenance support products.

VIC's performance-oriented products are well suited for the utility industry. They are rugged, reliable, accurate, user friendly, and most are computer controlled. Computer control, with innovative programming, provides many automated testing functions. VIC's instruments eliminate tedious and time-consuming operations, while providing fast, complex, test-result calculations. Errors are reduced and the need to memorize long sequences of procedural steps is eliminated. Every VIC instrument is competitively priced and is covered by a liberal warranty.



#### Vanguard Instruments Company, Inc.

1520 S. Hellman Avenue • Ontario, California 91761, USA Phone 909-923-9390 • Fax 909-923-9391 www.vanguard-instruments.com